

# **Product datasheet**

WB

IF

IHC

Catalog Number: IR304-990

Anti Flotillin-1 antibody

Package size: 25, 100 μl Store at: -20°C

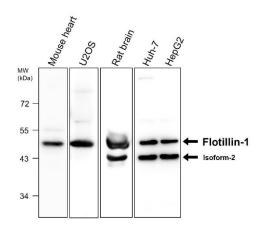
MW (kDa): 47

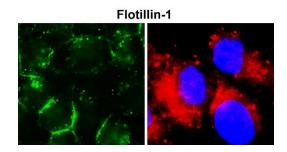
42 (isoform2)

Overview	
Product Name	Flotillin-1 antibody
Product Number	IR304-990
Gene Description	flotillin 1
Clonality	Polyclonal
Host	Rabbit
Species Reactivity	Human, mouse, rat
Recommended Applications Dilutions	Western Blot 1:2000 – 1:3000 Immunofluorescence 1:300 – 1:500 Immunohistochemistry (Paraffin) 1:200 – 1:500
Storage Buffer	100mM Tris Glycine, 1% BSA, 20% Glycerol (pH7). 0.025% ProClin 300 was added as a preservative
Concentration	0.96 mg/ml
Purity	Affinity column purified
Storage	Store at +4°C for short term storage. Long time storage is recommended at -20°C
Notes	Gently mix before use. Optimal concentrations and conditions for each application should be determined by the user.

### IR304-990 Flotillin-1 antibody WB image

### IR304-990 Flotillin-1 antibody ICC/IF image





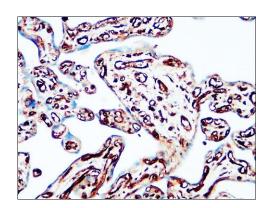
**Flotillin-1 at 1/3000 dilution.** Lysates at 30  $\,\mu g$  per lane. This blot was produced using a 10% SDS-PAGE. Nitrocellulose membrane was then blocked before being incubated with IR304-990 overnight at 4°C.

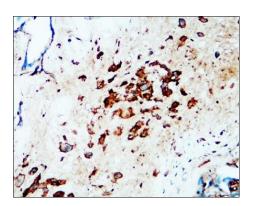
Immunohistochemical analysis of paraffin embedded mouse adipose tissue labeling **Flotillin-1** with IR304-990 at 1/500.

IReal Biotechnology Co., Ltd. Website: <a href="www.irealbio.com">www.irealbio.com</a> TEL: 03-526-0005 E-mail: irealbio@irealbio.com

# IR304-990 Flotillin-1 antibody IHC image

# IR304-990 Flotillin-1 antibody IHC image





Immunohistochemical analysis of paraffin embedded Human placenta labeling **Flotillin-1** with IR304-990 at 1/100.

Immunohistochemical analysis of paraffin embedded Human placenta labeling **Flotillin-1** with IR304-990 at 1/100.

IReal Biotechnology Co., Ltd.





