

Product datasheet

WB



IHC

Catalog Number: IR298-1

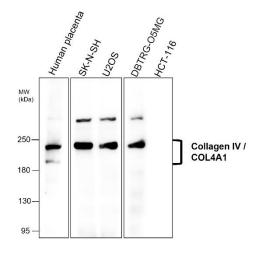
Anti-COL4A1 / Collagen IV antibody

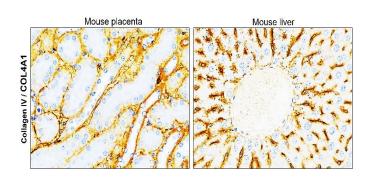
Package size: 25, 100 μl Store at: -20°C MW (kDa): 200-220

Overview	
Product Name	COL4A1 / Collagen IV antibody
Product Number	IR298-1
Gene Description	collagen, type IV
Clonality	Polyclonal
Host	Rabbit
Species Reactivity	Human, mouse, rat
Recommended Applications Dilutions	Western Blot 1:1000 - 1:1500 Immunofluorescence 1:300 - 1:500 Immunohistochemistry (Paraffin) 1:100 - 1:200
Storage Buffer	100mM Tris Glycine, 20% Glycerol (pH7). 0.025% ProClin 300 was added as a preservative
Concentration	1.08 mg/ml
Purity	Affinity column purified
Storage	Store at +4°C for short term storage. Long time storage is recommended at -20°C
Notes	Gently mix before use. Optimal concentrations and conditions for each application should be determined by the user.

IR298-1 anti-COL4A1 / Collagen IV antibody WB image

IR298-1 anti-COL4A1 / Collagen IV antibody IHC image





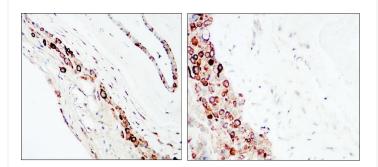
COL4A1 / Collagen IV antibody - at 1/1000 dilution. Lysates at 40 $\,\mu g$ per lane. This blot was produced using a 5% SDS-PAGE. Nitrocellulose membrane was then blocked before being incubated with IR298-1 overnight at 4°C.

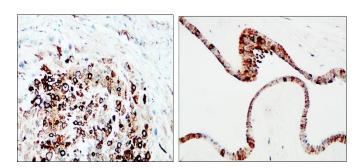
Immunohistochemical analysis of paraffin embedded mouse tissue labeling **COL4A1 / Collagen IV** with IR298-1 at 1/100.

IReal Biotechnology Co., Ltd. Website: www.irealbio.com TEL: 03-526-0005 E-mail: irealbio@irealbio.com

IR298-1 anti-COL4A1 / Collagen IV antibody IHC image

IR298-1 anti-COL4A1 / Collagen IV antibody IHC image





Immunohistochemical analysis of paraffin embedded Human placenta labeling **COL4A1 / Collagen IV** with IR298-1 at 1/100.

Immunohistochemical analysis of paraffin embedded Human placenta labeling **COL4A1 / Collagen IV** with IR298-1 at 1/100.

IReal Biotechnology Co., Ltd.





